HTCH9



CATEGOR'

TOPAZ CAFÉ RANGI

RANGE

Topaz Cake Display

UNIT

RFFRIGFRATOF

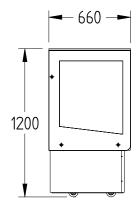
TYPF

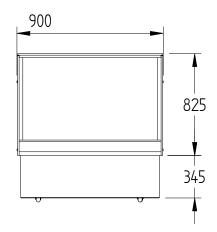
SELE CONTAINED

SHELVES

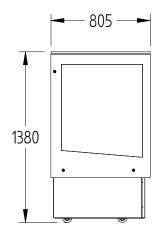
4

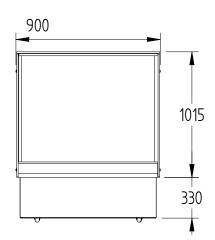












SPECIFICATIONS	
DIMENSIONS - W X D X H (ON CASTORS) MM	900 W x 805 D x 1380 H
TEMPERATURE	1°C / 4°C
WEIGHT UNPACKED (KG)	220
DOOR TYPE	Standard: SL (Sliding Rear Doors)
FINISH	SS (Stainless Steel exterior)
SHELVES (INCLUDING BASE)	4
ELECTRICAL	
POWER SUPPLY	10 amp
HTCH MODELS RUNNING AMPS	4.5
GAS TYPE	
REFRIGERANT FRIDGE MODELS	R134a

^{***} For **OPTIONS** refer to the current Williams Price Guide